

# LEADERSHIP ROLE IN WHIRLPOOL SYSTEMS FOR OVER 45 YEARS

Koller Whirlpool was founded 1978 and rapidly developed into an international successful company. Koller Whirlpool was one of the first companies worldwide to invent whirlpool technology for bathtubs and to use material made of brass. With over 750 certificates, Koller Whirlpool is a brand for innovative technology – in the past, present and future.



# 100% in-house development and -production.

We stand for proven Koller quality and produce the complete product range solely in our factories in the European zone.



### Complete solutions from pumps to lighting.

Koller products are perfectly matched in terms of their appearance and mechanics and are developed in close cooperation with our customer and partners. We offer complete solutions regarding whirlpool and spa!

### Koller quality guarantee.

Trust is a good thing, but control is a better one. Therefor our products pass a schematic plan and are examined carefully before shipment.

We look forward to continued good cooperation and partnership and mutual success!

Your Koller management team

Rudolf Koller

Bernhard Koller

Rernhord Kolley

Karin Drucker

Thomas Anfelthaler







Development. Production. Assemblage. Everything under one roof.

# THE SYSTEMS IN DIRECT COMPARISON

















SYSTEM	FLATLINE MIDI JET	FLATLINE WATER JET MICRO	FLATLINE MICRO JET	FLATLINE AIR JET	EFFECT LIGHT CHAIN COLOR LIGHT DOTS
1	8	-	-	-	-
2	6	10	4	-	-
3	6	-	6	12	-
4	-	-	-	-	20

# THE JETS

## **FLATLINE** [impressive, super flat, geometry of the jets]

Our high-quality in-house manufactured Flatline jets and whirlpool components ensure a real feeling of wellness. Depending on the system selected, gentle or invigorating jets of water massage your body - making your relaxing bath a healthy feel-good experience.



The ultimate bubble experience!


Flatline Midi Jet Ø 50 mm





Flatline Water Jet Micro Ø 27 mm





Flatline Air Jet Ø 27 mm









3

# SYSTEM 1







### **EQUIPMENT**

- Fittings
   Chrome-plated plastic
- 8 Midi Jets (side)
- 1 Air controller for the Midi Jets
- 1 Function switch (short-stroke button)
- 1 Side intake
- 1 Electronic control
- 1 Water level sensor (Protection of the tub from accidental switch on without water)
- 1 Drain overflow without filling
- 1 Siphon





Turning the air controller opens and closes the air admixture. This allows the water massage jet to be made more invigorating.

The system is switched on and off again with the short-stroke button.



Midi Jets (Side)



# SYSTEM 2

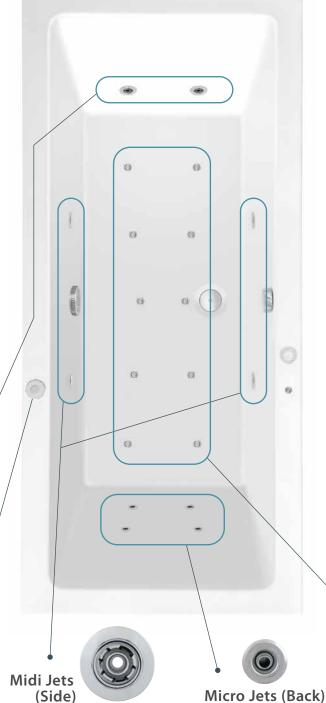


Turning the air controller opens and closes the air admixture. This allows the water massage jet to be made more invigorating.

The system is switched on and off again with the short-stroke button.



Two way valve



**20** JETS (



## **EQUIPMENT**

- Fittings Chrome-plated plastic
- 4 Midi Jets (side)
- 2 Midi Jets (foot)
- 4 Micro Jets (back)
- 10 Water Jet Micro Jets (bottom)
- 1 Air controller for the Midi Jets
- 1 Function switch (short-stroke button)
- 1 two-way valve (manual changeover between: Jets group 1: Back, side and foot jets and Jets group 2: bottom jets)
- 1 Side intake
- 1 Electronic control
- 1 Water level sensor (Protection of the tub from accidental switch on without water)
- 1 Drain overflow without filling
  - 1 Siphon



Water Jet Micro Jets (Bottom)

# SYSTEM 3









# **EQUIPMENT**

- Fittings Chrome-plated plastic
- 4 Midi Jets (side)
- 2 Midi Jets (foot)
- 6 Micro Jets (back)
- 12 Air Jets (bottom)
- 1 Air controller for the Midi and Micro Jets
- 1 Direct Line push button (4 functions)
- 1 Side intake
- 1 Electronic control
- 1 Water level sensor (Protection of the tub from accidental switch on without water)
- 1 Drain overflow without filling
- 1 Siphon





Turning the air controller opens and closes the air admixture. This allows the water massage jet to be made more invigorating.

The system is switched on and off again with the Direct Line pushbutton switch. Starts, stops and regulates the blower, or switches the water system on and off.



Midi Jets (Foot)



Micro Jets (Back)



Midi Jets (Side)

# Symbolic photo: Tulu by Koller

# SYSTEM 4



The system is switched on and off again with the short-stroke button.



# **EFFECT LIGHT CHAIN**

# **EQUIPMENT**

- Fittings Chrome-plated plastic
- 20 LED-Color light dots (Side)
- 1 Function switch (short-stroke button)
- 1 Electronic control
- 1 Drain overflow without filling
- 1 Siphon

# BRING ATMOSPHERE INTO YOUR BATHROOM

# **EFFECT LIGHT CHAIN**

During a relaxing bath, color light therapy optimally unfolds its positive effect on body, mind and soul.


Colored LED lights create gently changing colors and a calm and non-irritating atmosphere.


You can have the effect light chain installed in any tub independently of the whirlpool system. It can be operated using a short-stroke button.

Should a point of light fail, you can quickly and easily replace it yourself from the inside of the tub.

**PURE LUXURY FOR BODY AND SOUL** 

# **OPTIONAL FOR EVERY TUB**













### RUDOLF KOLLER Ges.m.b.H.

A-1210 VIENNA | Brünner Straße 313-315 | office.vienna.at@rkoller.com A-3902 VITIS | Rudolf-Koller-Straße 1 | office.vitis.at@rkoller.com CONTACT: **+43 2841 8207**